





DESIGN PHILOSOPHY & CHARACTERISTICS

EXPLOITING EVERY CONTEMPORARY NEED

12

ATTENTION TO DETAIL

SECTIONS INSTALLATION

APPLICATIONS

/lumil > IFS

DESIGN PHILOSOPHY

© CHARACTERISTICS

The new ALUMIL Integrated Flyscreen represents the evolution of flyscreens ...


for minimal sliding systems while it combines absolute protection from insects with high aesthetics.



- The new integrated flyscreen remains completely invisible, hidden into the wall providing an unobstructed view and maximizing the natural light.
- Easy and safe access thanks to flat or eclipse track, ideal for children, elders and people with special needs.
- The flyscreen can be opened to any desired position and securely be sealed with the sash.
- The operation of the flyscreen is fully controlled by spring mechanism, which efficiently prevents abrupt or rapid closure.
- During closure, the sash pushes the flyscreen, so that the interior environment is constantly protected and not exposed to insects.
- In case of maintenance, the flyscreen can be detached easily without impacting the frame or the wall finish.

DIMENSIONS

WIDTH	2,0 m
MAXIMUM HFIGHT	3.2 m



ATTENTION

TO DETAIL

Specially designed Alumil branded handle flash to the wall





Handlebar profile designed with an ergonomic grip, providing comfortable use, both from the interior and exterior positions.

Uncompromising quality of mesh for long-lasting performance, optimal airflow and visibility.





The caterpillar at the bottom maintains the flyscreen mesh stretched and insures functionality over time.

//lumil >IFS

EXPLOITING

EVERY CONTEMPORARY NEED



The minimal design of Alumil systems **SUPREME S650 PHOS** and **SMARTIA M630 PHOS** is enhanced with the integrated flyscreen.

THE NEW SOLUTION CAN COOPERATE PERFECTLY WITH THE FOLLOWING VERSIONS:

SUPREME S650 ECLIPSE



SUPREME S650 PHOS

LOW THRESHOLD



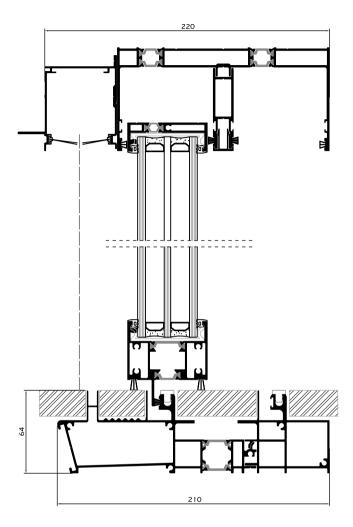
SMARTIA M630 PHOS

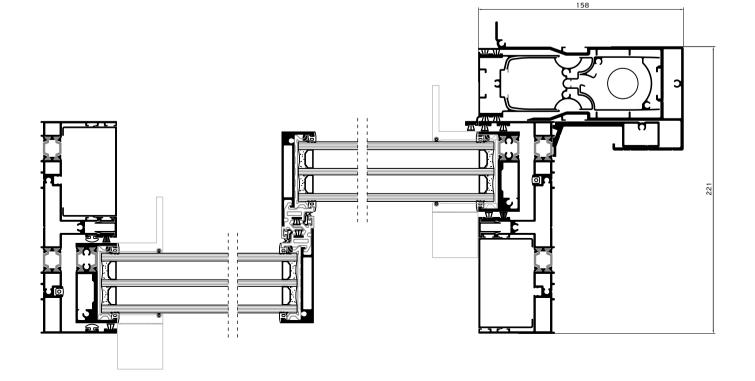
- WITHOUT SUBSILL
- WITH SUBSILL





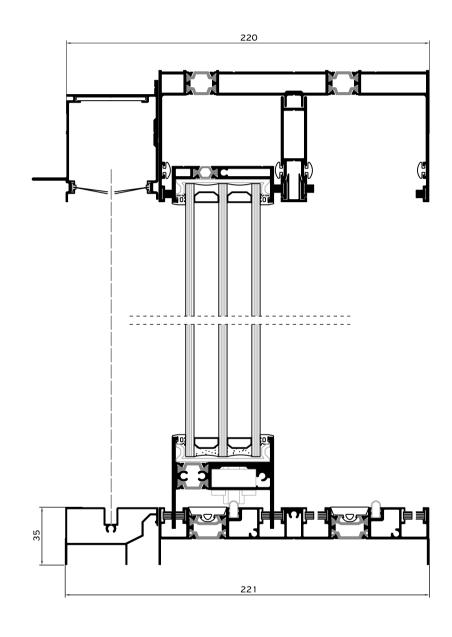
SUPREME S650 ECLIPSE





SUPREME S650 PHOS

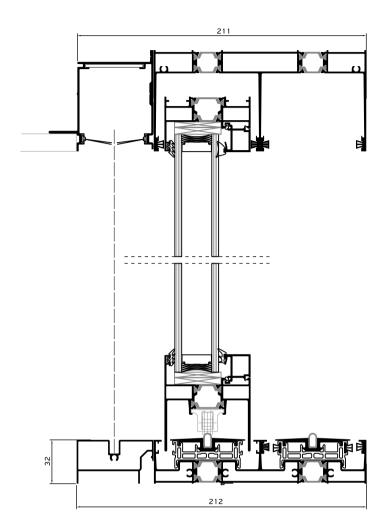
Low threshold

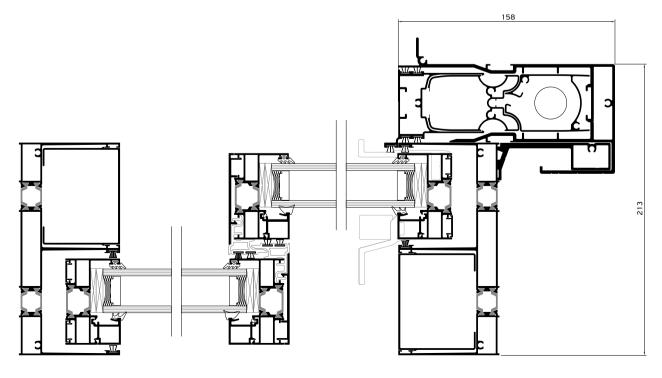




SMARTIA M630 PHOS

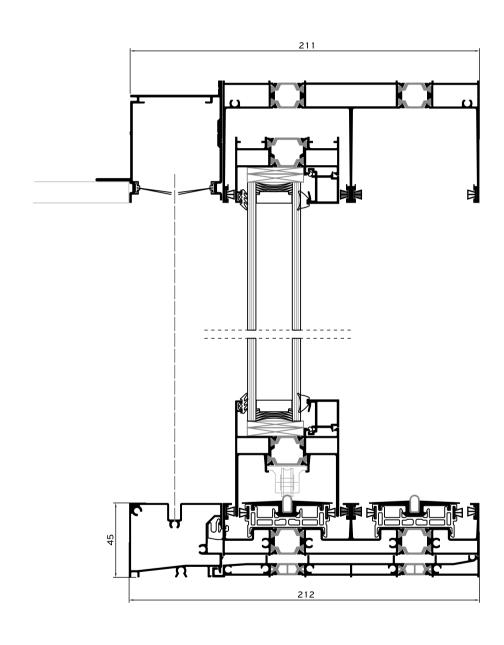
Without subsill





SMARTIA M630 PHOS

With subsill



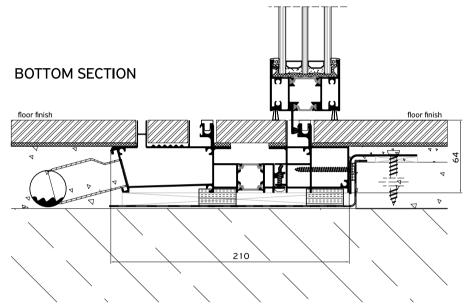


PRECOMPRESSED MULTI-FUNCTION

Installation

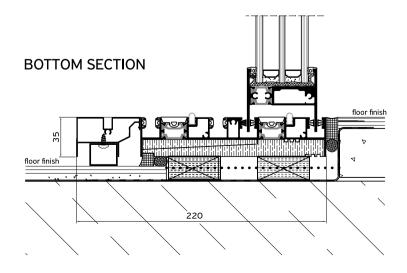
	SEALING TAPE
	BACKER ROD
*************************************	HYBRID SEALANT OR NEUTRAL SILICONE
	STYRODUR HIGH DENSITY BOARD
	MARBLE
	POLYURETHANE FOAM
•	POLYSTYRENE
	WALL CONSTRUCTION
4	WALL FINISH
	REINFORCED CONCRETE
7	AIR WATER VAPOR BARRIER TAPE

SUPREME S650 ECLIPSE



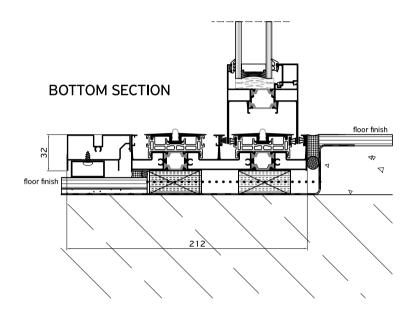
SUPREME S650

Low threshold



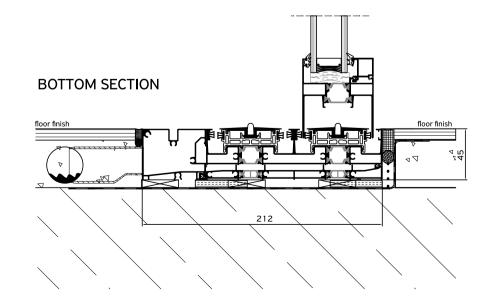
SMARTIA M630 PHOS

Without subsill



SMARTIA M630 PHOS

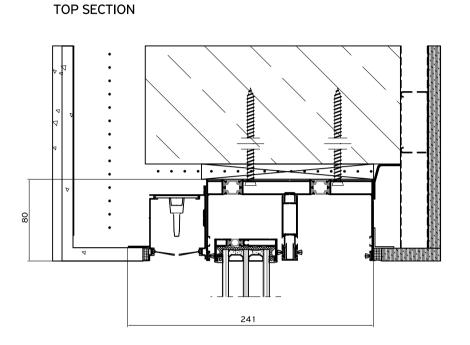
With subsill

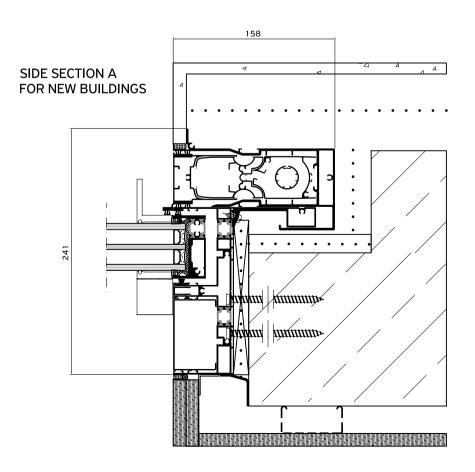


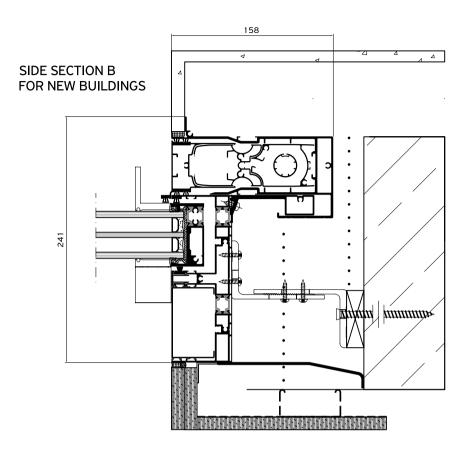


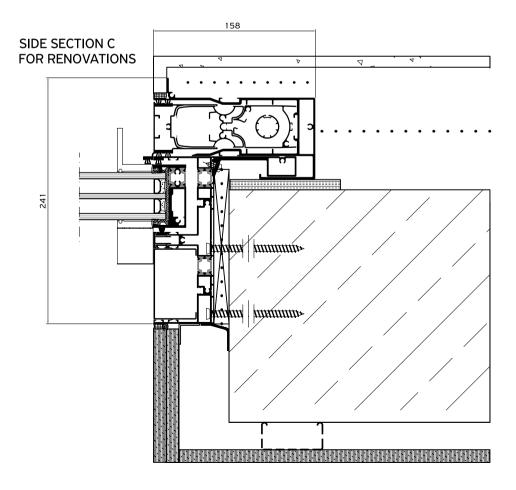
Installation

	PRECOMPRESSED MULTI-FUNCTION SEALING TAPE
※	BACKER ROD
	HYBRID SEALANT OR NEUTRAL SILICONE
	STYRODUR HIGH DENSITY BOARD
	MARBLE
	POLYURETHANE FOAM
•	POLYSTYRENE
	WALL CONSTRUCTION
4	WALL FINISH
	REINFORCED CONCRETE
	AIR WATER VAPOR BARRIER TAPE











Applications

